
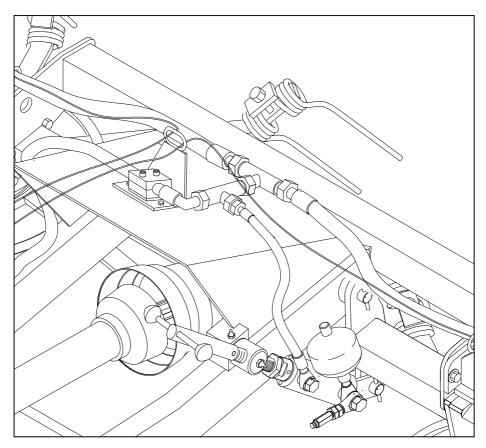


SPARE PARTS LIST ACCUMULATOR KIT FOR TEDDER

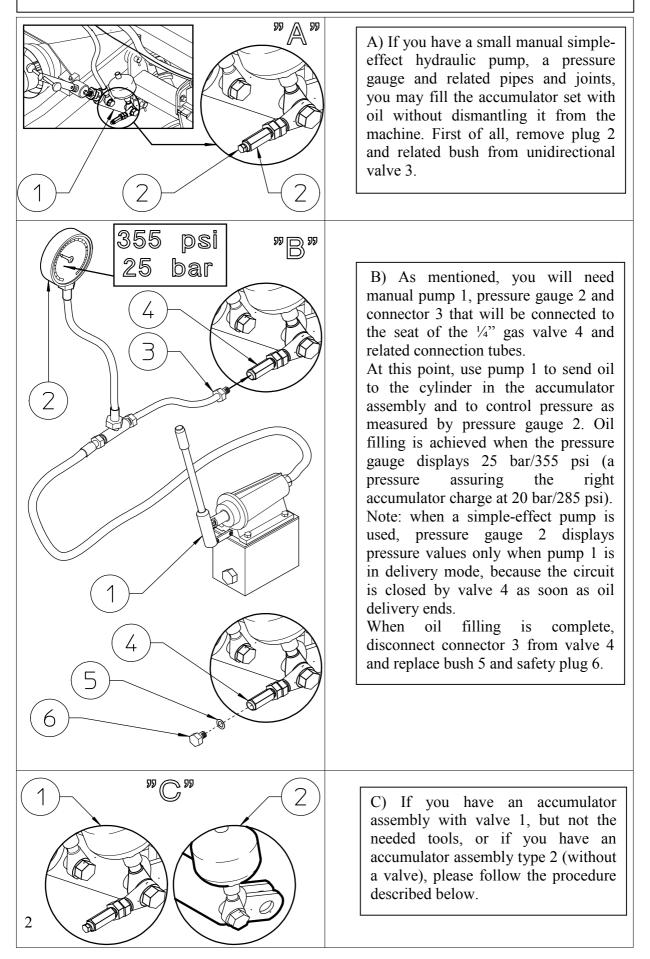


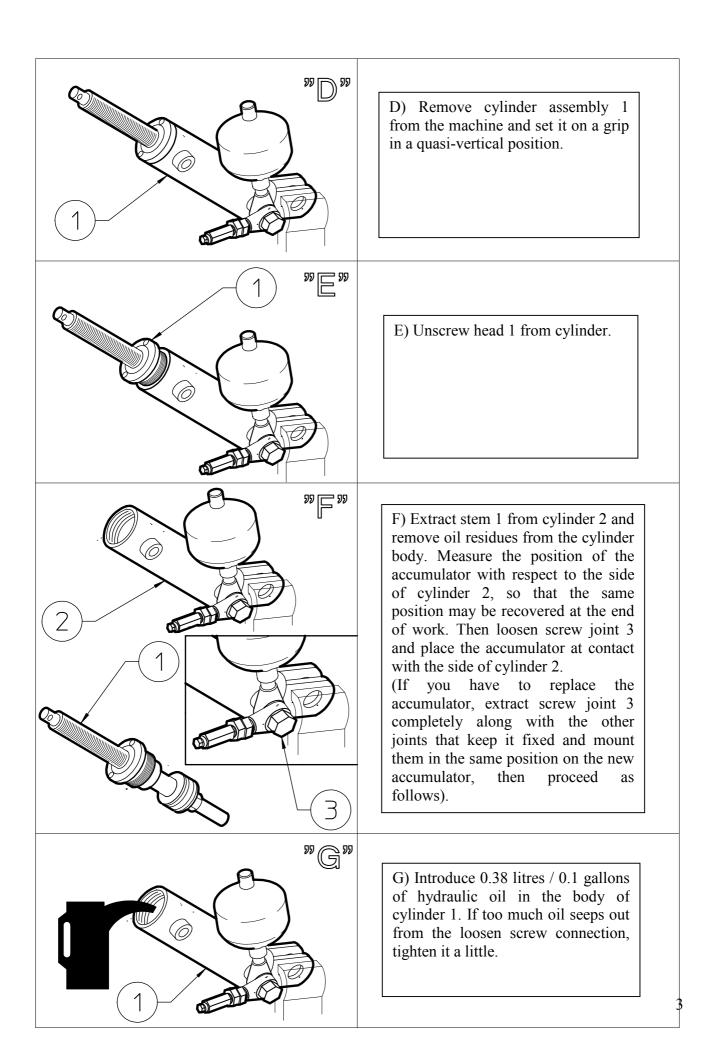


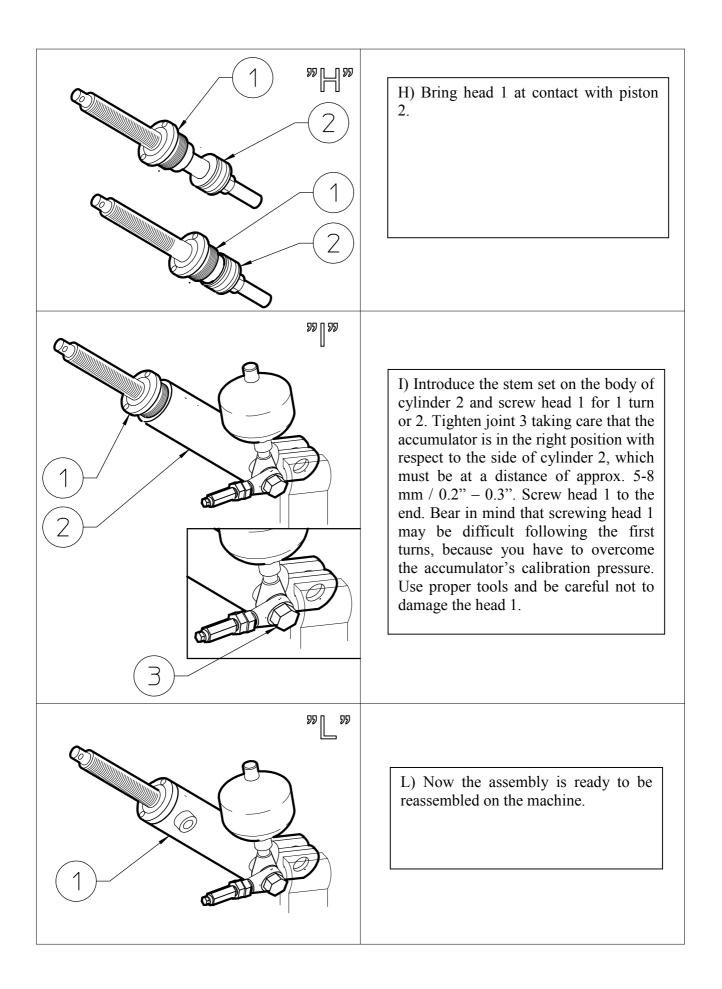
05/2011

Instructions for the oil filling of the accumulator cylinder assembly

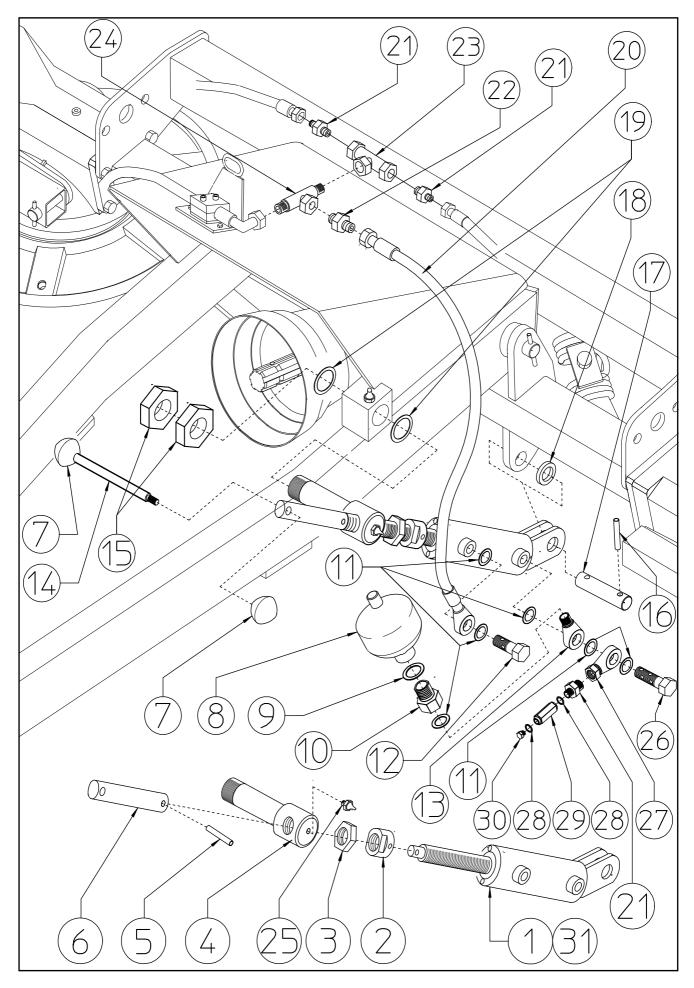
Note: Please be careful when working with the accumulator, because its pressure is 20 bar/285 psi and it may be potentially dangerous.







SPARE PARTS LIST



ACCUMULATOR KIT FOR RT/5200-RT/5800 PART NO 230.064/a				
ITEM	Q.ty	PART NO	DESCRIPTION	NOTE
1	1	230.090	CYLINDER	
2	1	230.130	BUSH	
3	1	620.465	NUT (M27 UNI 7474)	
4	1	230.129	PIN	
5	1	620.468	SPRING PIN (ø8x30)	
6	1	230.128	BUSH	
7	2	620.464	KNOB	
8	1	620.458	ACCUMULATOR WITH MEMBRANE	Danger (285 PSI-20 bar)
9	1	630.048	COPPER WASHER (1/2")	
10	1	600.428	FITTING (1/2" MALE-3/8" FEMALE)	
11	6	620.452	COPPER WASHER (3/8")	Q.ty+1
12	1	600.040	SCREW 3/8"	Q.ty -1
13	1	610.930	FITTING 3/8"	
14	1	230.127	LEVER	
15	2	610.813	NUT (M30 UNI 5589)	
16	2	600.538	SPRING PIN (ø6x35)	
17	1	220.828	PIN	
18	1	230.018	SHIM	
19	2	200.273	SHIM	
20	1	620.466	HOSE 1/4"	
21	3	600.883	NIPPLES (3/8"-1/4")	Q.ty+1
22	1	200.192	REDUCER FLOW (3/8"-3/8")	
23	1	620.467	"T" CONNECTOR 3/8" FEMALE	
24	1	600.977	"T" CONNECTOR 3/8"	
25	1	600.124	GREASE NIPPLE M6	
26	1	610.858	SCREW 3/8" (DOUBLE)	Added
27	1	630.315	FITTING 3/8"	Added
28	2	630.376	COPPER WASHER 1/4"	Added
29	1	630.574	DIRECTIONAL VALVE 1/4"	Added
30	1	630.575	PLUG 1/4"	Added
31	1	620.022	SET OF GASKET	Added

